

TEST REPORT

For Storage bag

Model: LR44

GongSi Prepared for:

luaJie60HaoZhongTieNuo

Prepared by:

y, Fuhai

Report Number: 19712XS1-1

May 13, 2024~ May 21, 2024 Date of Test:


Date of Issue: May 21, 2024

Tested By: Peanut Ye

Reviewed By: Zard Ruan

2008

Approved By:



Page 2 of 16

Report No.: 19712XS1-1

TEST REPORT UL 4200A

STANDARD FOR SAFETY Products Incorporating Button Batteries or Coin Cell Batteries

Report Number....: NCT24019712XS1-1

Total number of pages 16 Pages.

Testing laboratorytd.

Address: B2A101, B2A201, B2A202, Fuqiao 6th Area, Xintian Community,

Fuhai Street, Bao'an District, Shenzhen, Guangdong, China

Testing location: As above

Applicant's name

Address: ShanXiSheng,TaiYuanShi,WanBaiLinQu,GuangHuaJie60

HaoZhongTieNuoDeYiChenYunZhuErQi9HaoLou2DanYuan2403Shi

Manufacturer's name:

Address: Building 18, A2 District, Taxiazhou, Yiwu City, Jinhua City, Zhejiang

Province

Importer name.....: N/A

Address.....: N/A

Test specification:

Standard....: UL 4200A:2023

Test procedure: Test report

Test result: Pass

Non-standard test method N/A

Test Report Form No....... UL 4200A-2023-V2

TRF Effective Date 2024-04-22

Test item description Storage bag

Trade Mark: Byrotson

Model/type reference: LR44

Ratings: N/A



Page 3 of 16 Report No.: NCT24019712XS1-1

List of Attachments (including a total number of pages in each attachment):

Attachment 1: Photo Documentation (2 pages);

Summary of testing:

Model LR44 tested and fulfilled the test specifications.

The tested model was complied with the test standard UL 4200A.

Factory:

Same with Applicant

Test item particulars:

Possible test case verdicts:

Testing:

Date of receipt of test item...... May. 13, 2024

Date(s) of performance of tests...... May. 13, 2024~ May 21, 2024

General remarks:

This report shall not be reproduced, except in full, without the written approval of the testing laboratory.

The test results presented in this report relate only to the object tested.

"(see remark #)" refers to a remark appended to the report.

"(see appended table)" refers to a table appended to the report.

Throughout this report a point is used as the decimal separator.

General product information:

Battery type LR44, 3pcs. Battery assembly accessible and replaceable for consumer.

Model difference:

N/A



Page 4 of 16 Report No.: NCT24019712XS1-1

Copy of marking plates:

Product Marking:

Storage bag Model: LR44

Made in China

Packaging Markings:

WARNING

- INGESTION HAZARD: This product contains a button cell or coin battery.
- DEATH or serious injury can occur if ingested.
- A swallowed button cell or coin battery can cause Internal Chemical Burns in as little as 2 hours.
- KEEP new and used batteries OUT OF REACH of CHILDREN
- Seek immediate medical attention if a battery is suspected to be swallowed or inserted inside any part of the body.



Battery: AG13/LR44/SG13

Battery voltage: 3.0V

Note:

- 1) The Packaging Markings icon shall be at least 7 mm in width and 9 mm in height.
- 2) The all signal word "WARNING" must be at least 0.2 in (5 mm) high. The remainder of the text must be in characters whose upper case must be at least 0.1 in (2.5 mm), except where otherwise specified.



Page 5 of 16 Report No.: NCT24019712XS1-1				
		UL 4200A:2023		
Clause	Requirement + Test		Result - Remark	Verdict

1	Scope	P
2	Units of Measurement	P
3	Undated References	
4	Glossary	P
CONS	TRUCTION	
5	Products with Button/Coin Cell Batteries	Р
5.1	designed to minimize the risk of children removing rem	ucts that allow user val or replacement of n/coin cells
5.2	To reduce the likelihood of unintentional access, products with removable or replaceable button/coin cell batteries shall not allow the button/coin cell to be contacted by Test Probe 11 of the Standard for Protection of Persons and Equipment by Enclosures – Probes for Verification, IEC 61032 when applied as described in 5.3.	P Co
5.3	The probe shall be applied to any depth that the opening will permit and shall be rotated or angled before, during, and after insertion through the opening to any position that is necessary to examine the enclosure. The probe shall be used as a measuring instrument to judge the accessibility provided by an opening, and not as an instrument to judge the strength of a material. The probe shall be applied with the minimum force necessary to determine accessibility.	Ltd
5.4	During the examination of a product to determine whether it complies with the requirements in 5.3, a part of the enclosure that may be opened or removed by the user, either without using a tool or with less effort than two independent and simultaneous movements by hand, is to be opened or removed.	P
5.4A	If a part of the battery compartment enclosure is protected by pliable material such as fabric, paper, foam, or vinyl, or a pliable material with a seam, apply the Tension Test for Seams in Stuffed Toys and Beanbag-Type Toys test in the Standard Consumer Safety Specification for Toy Safety, ASTM F963, to determine whether the battery compartment enclosure can become exposed or accessible, using a force of at least 70.0 N (15.7 lbf).	N/A



Page 6 of 16 Report No.: NCT24019712XS1-1

	UL 4200A:2023		
Clause	Requirement + Test	Result - Remark	Verdict
	If a new part of the battery compartment enclosure becomes exposed or accessible, repeat 5.4 and remove any further pliable material that is then exposed until no new part of the battery compartment enclosure becomes exposed or accessible, and then conduct the test in 5.3.		
5.5	Products that locate removable or replaceable button/coin cell batteries inside a battery compartment shall be designed to prevent children from removing the battery by one of the following methods in (a) or (b) below. Compliance is checked by the tests of Section 6. a) A tool, such as a screwdriver or monetary coin, is required to open the battery compartment. For a battery compartment secured by a screw or a twist-on access cover, a minimum torque of 0.5 Nm and a minimum angle of 90 degrees of rotation shall be required to open the compartment or the fastener shall engage a minimum of two full threads; or b) The battery compartment door or cover requires the application of a minimum of two independent and simultaneous movements to open by hand. The movements to open shall not be combinable to a single movement with a single finger or digit.	b)	P
5.6	If screws or similar fasteners are used to secure the door or cover providing access to a battery compartment, the fasteners shall be captive to the door, cover, or device.	沙方二	N/A
	Exception No. 1: Applies to products containing button batteries or coin cell batteries not intended to be replaced by the consumer. Products containing button batteries or coin cell batteries that can only be accessed through the removal of multiple enclosures or panels using a tool do not need captive screws. Such products shall have instructions and warnings that clearly state the battery is not to be replaced by the consumer.		N/A
	Exception No. 2: Applies to products containing batteries not intended to be replaced by the consumer. Products that are only to be opened by a professional service center (where children are not present) are not required to have secured screws. Such products shall have instructions and warnings that clearly state the battery is not to be replaced by the consumer.		N/A
5.7	Products that incorporate button/coin cells that are not intended for user removal or replacement shall effectively prevent removal of the battery by the user or children. The button/coin cell shall be:		N/A



Page 7 of 16 Report No.: NCT24019712XS1-1

	Page 7 01 10	Report No., NC124018	
Clavia	UL 4200A:2023	Describ Demonds	\/i_i_t
Clause	Requirement + Test	Result - Remark	Verdict
	 a) Made inaccessible by an enclosure or similar means that passes the applicable tests of 6.2 and 6.3; or b) Held fully captive by the use of soldering, fasteners such as rivets, or equivalent means. The securement method shall pass the Secureness Test of 6.4. 		
PERFOR			<u> </u>
6	Protection from Ingestion or Aspiration of Button	/Coin Cell Batteries	Р
6.1	General		Р
6.1.1	Products shall not present a risk of unintentional access by children to button/coin cells. Button/coin cell batteries shall not be accessible or liberated from the product as a result of mechanical abuse tests in applicable safety standards for the product, and products with button/coin cells shall comply with the tests in 6.2 – 6.4.	Chnol	P
6.2	Pre-conditioning	2/10/10	P
6.2.1	One test sample shall be subjected to the following pre-conditioning conditions in sequence prior to testing in 6.3 and 6.4, as applicable: a) Stress Relief Test – A product with an enclosure, battery compartment door/cover or battery compartment door/cover opening mechanism made of molded or formed thermoplastic materials shall be subjected to a stress relief test. A sample of the complete product is to be placed in a circulating air oven for a period of 7 h. The oven temperature is to be set to the higher of (1) or (2) below. After removal from the oven, the sample is permitted to cool to room temperature. 1) 70°C (158°F); or 2) 10°C (18°F) higher than the maximum temperature of thermoplastic enclosures, battery compartment door/covers, or battery compartment door/cover mechanisms during the most stringent normal operation of the device. b) Battery Replacement Test – The battery compartment door/cover shall be opened and closed, and the battery removed and replaced, for a total of ten cycles. The process shall simulate replacement according to the manufacturer's instructions. If the battery compartment is secured with a screw (s), the screw (s) is to be loosened and then tightened by means of a suitable screwdriver, applying a continuous linear torque according to the Torque to be Applied to Screws table, Table 20, of the Standard for Audio, Video	Test as required.	P



Page 8 of 16

Report No.: NCT24019712XS1-1

	UL 4200A:2023	·	
Clause	Requirement + Test	Result - Remark	Verdict
	and Similar Electronic Apparatus – Safety Requirements, UL 60065.		
6.3	Abuse tests		Р
6.3.1	General		Р
6.3.1.1	The tests in 6.3.2 – 6.3.4 shall be performed sequentially, as applicable, on one pre-conditioned sample of the product. After all test conditions have been completed, compliance is checked by 6.3.5.		Р
6.3.2	Drop test for portable devices and hand-held pro-	ducts	Р
6.3.2.1	Portable devices are subjected to drop tests from a height of 1.0 m (39.4 in) onto a horizontal hardwood surface in positions likely to produce the maximum force on the battery compartment or enclosure. Portable devices are subjected to three drops, except hand-held products are subjected to ten drops. The hardwood surface shall be at least 13-mm (1/2-in) thick, mounted on two layers of nominal 19-mm (3/4-in) thick plywood, placed on a concrete or equivalent non-resilient surface.	Complied.	P
6.3.3	Impact test		P
6.3.3.1	6.3.3.1 The enclosure or battery compartment door/cover shall be subject to three, 2-J (1.5-ft·lbf) impacts. This impact is to be produced by dropping a steel sphere, 50.8 mm (2 inches) in diameter, and weighing approximately 0.5 kg (1.1 lb) from the height required to produce the specified impact, as shown in Figure 6.1, or the steel sphere is to be suspended by a cord and swung as a pendulum, dropping through the vertical distance required to cause it to strike the surface with the specified impact as shown in Figure 6.2. The steel sphere is to strike the battery compartment door/cover perpendicular to the enclosure surface.	Complied.	P
6.3.4	Crush test		Р
6.3.4.1	The sample is to be supported by a fixed rigid supporting surface, in positions likely to produce the most adverse results as long as the position can be self-supported. A crushing force of $330 \pm 5 \text{ N}$ ($74.2 \pm 1.1 \text{ lbf}$) is applied for a period of 10 s to the exposed surfaces. The force is to be applied by a flat surface measuring approximately 100 by 250 mm (3.9 by 9.8 in).	Complied.	P
6.3.4A	Torque test		Р
6.3.4A.1	If a child can grasp any part of the battery compartment enclosure on a consumer product, including the door or cover, with at least the thumb and forefinger, or using teeth, apply the Torque Test for Removal of Components from the Standard		Р



Page 9 of 16	Report No.: NCT24019	9712XS1-1
UL 4200A:2023		
Requirement + Test	Result - Remark	Verdict
Consumer Safety Specification for Toy Safety, ASTM F963, to the battery compartment enclosure, using a torque of at least 0.50 Nm (4.4 in-lbf)		
Tension test		Р
If a child can grasp any part of the battery compartment enclosure on a consumer product, including the door or cover, with at least the thumb and forefinger, or using teeth, apply the Tension Test	Complied.	Р
for Removal of Components from the Standard Consumer Safety Specification for Toy Safety, ASTM F963, to the battery compartment enclosure, using a force of at least 72.0 N (16.2 lbf)		
Compression test	CA	Р
If any surface of the battery compartment enclosure is accessible to a child and inaccessible to a flat surface contact during the Drop test in 6.3.2, apply the Compression Test from the Standard Consumer Safety Specification for Toy Safety, ASTM F963, to that surface, using a force of at least 136 N (30.6 lbf).	Complied.	Р
Compliance	SU F	Р
After the tests of $6.3.2-6.3.4$, a force of $50\pm10~N$ (11.2 ±2.2 /-0 lbf) is applied for 10 s to the battery compartment door/cover or enclosure by a rigid test finger according to Test Probe 11 of the Standard for Protection of Persons and Equipment by Enclosures – Probes for Verification, IEC 61032. The probe is applied at the most unfavorable place and in the most unfavorable direction. The force shall be applied in only one direction at a time. A battery compartment door/cover shall not open and shall remain functional. The battery shall not be accessible.	Complied.	P
Secureness test	5	N/A
Button/coin cells that are not intended for user removal or replacement, and are accessible based on 5.3 and 5.4, shall comply with the following test. Compliance is checked by application of a test hook as shown in Figure 6.3, with a force of 20 ±2 N (4.5 ±0.4 lbf), directed outwards, applied for 10 s at all points where this is possible. During the test, the button/coin cell shall not become separated from the product.		N/A
GS		
General		Р
General		Р
All warning statements or icons shall be prominent,		Р
	Requirement + Test Consumer Safety Specification for Toy Safety, ASTM F963, to the battery compartment enclosure, using a torque of at least 0.50 Nm (4.4 in-lbf) Tension test If a child can grasp any part of the battery compartment enclosure on a consumer product, including the door or cover, with at least the thumb and forefinger, or using teeth, apply the Tension Test for Removal of Components from the Standard Consumer Safety Specification for Toy Safety, ASTM F963, to the battery compartment enclosure, using a force of at least 72.0 N (16.2 lbf) Compression test If any surface of the battery compartment enclosure is accessible to a child and inaccessible to a flat surface contact during the Drop test in 6.3.2, apply the Compression Test from the Standard Consumer Safety Specification for Toy Safety, ASTM F963, to that surface, using a force of at least 136 N (30.6 lbf). Compliance After the tests of 6.3.2 – 6.3.4, a force of 50 ± 10 N (11.2 ± 2.2/-0 lbf) is applied for 10 s to the battery compartment door/cover or enclosure by a rigid test finger according to Test Probe 11 of the Standard for Protection of Persons and Equipment by Enclosures – Probes for Verification, IEC 61032. The probe is applied at the most unfavorable place and in the most unfavorable direction. The force shall be applied in only one direction at a time. A battery compartment door/cover shall not open and shall remain functional. The battery shall not be accessible. Secureness test Button/coin cells that are not intended for user removal or replacement, and are accessible based on 5.3 and 5.4, shall comply with the following test. Compliance is checked by application of a test hook as shown in Figure 6.3, with a force of 20 ± 2 N (4.5 ± 0.4 lbf), directed outwards, applied for 10 s at all points where this is possible. During the test, the button/coin cell shall not become separated from the product.	Requirement + Test Result - Remark Consumer Safety Specification for Toy Safety, ASTM F963, to the battery compartment enclosure, using a torque of at least 0.50 Nm (4.4 in-lbf) Tension test If a child can grasp any part of the battery compartment enclosure on a consumer product, including the door or cover, with at least the thumb and forefinger, or using teeth, apply the Tension Test for Removal of Components from the Standard Consumer Safety Specification for Toy Safety, ASTM F963, to the battery compartment enclosure, using a force of at least 72.0 N (16.2 lbf) Compression test If any surface of the battery compartment enclosure is accessible to a child and inaccessible to a flat surface contact during the Drop test in 6.3.2, apply the Compression Test from the Standard Consumer Safety Specification for Toy Safety, ASTM F963, to that surface, using a force of at least 136 N (30.6 lbf). Compliance After the tests of 6.3.2 – 6.3.4, a force of 50 ±10 N (11.2 ± 2.2/0 lbf) is applied for 10 s to the battery compartment door/cover or enclosure by a rigid test finger according to Test Probe 11 of the Standard for Protection of Persons and Equipment by Enclosures – Probes for Verification, IEC 61032. The probe is applied at the most unfavorable place and in the most unfavorable direction. The force shall be applied in only one direction at a time. A battery compartment door/cover shall not open and shall remain functional. The battery shall not open and shall remain functional. The battery shall not open and shall remain functional. The battery shall not open and shall remain functional to preplacement, and are accessible based on 5.3 and 5.4, shall comply with the following test. Compliance is checked by application of a test hook as shown in Figure 6.3, with a force of 20 ±2 N (4.5 ±0.4 lbf), directed outwards, applied for 10 s at all points where this is possible. During the test, the button/coin cell shall not become separated from the product.



Page 10 of 16

Report No.: NCT24019712XS1-1

	UL 4200A:2023				
Clause	Requirement + Test	Result - Remark	Verdict		
7A.2	Unless otherwise specified, instructional safeguards do not have to be in multiple colors. If an instructional safeguard is present in more than one color to indicate hazard severity, the color shall be in accordance with the ISO 3864 series		Р		
7A.3	Printed or screened markings shall also be permanent.		Р		
7A.4	Legibility of markings is determined by inspection. Permanency is determined by the tests of Section 7D, Permanence of Markings		Р		
7A.5	Markings must be in the official language(s) of the country where the product is sold or in English if there is no official language(s)	Ch	Р		
7A.6	The safety alert symbol, an exclamation mark in a triangle, when used with the signal word, must precede the signal word. The base of the safety alert symbol must be on the same horizontal line as the base of the letters of the signal word. The height of the safety alert symbol must equal or exceed the signal word letter height.	1000 N	P		
7A.7	Certain text in the message panel must be in bold and in capital letters as shown in the example warning labels to get the attention of the reader.	Co	Р		
7A.8	For labels that are provided on a sticker, hang tag, instructions or manual, the safety alert symbol and the signal word "WARNING" must be at least 0.2 in (5 mm) high. The remainder of the text must be in characters whose upper case must be at least 0.1 in (2.5 mm), except where otherwise specified.	J. L. T. S.	P		
7A.9	For labels that are required to be on the packaging of consumer products and directly on consumer products, text size shall be dependent on the area of the principal display panel. Text size shall be determined based on Table 7A.1.	7	Р		
7B	Packaging Markings		Р		
7B.1	Except as allowed in 7B.2 and 7B.3, the principal display panel shall contain the warning label in Figure 7B.1 or Figure 7B.2. The icon in Figure 7B.1 shall be at least 7 mm in width and 9 mm in height. The icon in Figure 7B.2 shall be at least 8 mm (0.31 in) in diameter. The text in the warning label shall be as shown in Figure 7B.1 or Figure 7B.2. When on a printed label using more than one color the marking must use colors as shown in Figure 7B.1 or Figure 7B.2.	7B.1	Р		
7B.2	Consumer products that are not contained in packaging shall have the warning label in Figure	See above	N/A		



	<i>l echnology</i>		
	Page 11 of 16	Report No.: NCT2401	19712XS1
	UL 4200A:2023		
Clause	Requirement + Test	Result - Remark	Verdict
	7B.1 or Figure 7B.2 affixed to the consumer product with a hang tag or a sticker label.		
7B.3	When space on the principal display panel of the consumer product packaging does not permit the warning label in Figure 7B.1 or Figure 7B.2, the principal display panel shall include the warning in Figure 7B.3 in a conspicuous location. The icon shall be at least 7 mm in width and 9 mm in height. The remaining warning statements must be on a secondary display panel, as shown in Figure 7B.4. The text in the warning labels shall be as shown in Figure 7B.3 and Figure 7B.4. When on a printed label using more than one color the marking must use colors as shown in Figure 7B.3 and Figure 7B.4.	See above	N/A
7B.4	The principal display panel or secondary display panel of the consumer product packaging, or if there is no consumer product packaging, the accompanying hang tag or sticker label, shall include the following text: a) For products with non-replaceable batteries, include a statement indicating the product contains non-replaceable batteries; b) Battery type (e.g., LR44, CR2032); and c) Nominal voltage.	on product packaging	N/A
7C	Product Markings		P
7C.1	Except as provided in 7C.2 and 7C.3, consumer products shall be marked with a warning label on the product display panel that alerts the consumer of the presence of a button cell or coin battery. The warning text shall include the safety alert symbol, signal word, and text, as shown in Figure 7C.1. When on a printed label using more than one color the marking must use the color as shown in Figure 7C.1.	See below	N/A
7C.2	When space on the product is limited, use the "Warning: contains coin battery" icon shown in Figure 7C.2, without text. The icon must be at least 7 mm in width and 9 mm in height and must be on the product display panel. When on a printed label using more than one color the marking must use the color as shown in Figure 7C.2. The icon shall be defined in accompanying printed materials such as instructions, manual, insert, or hangtag.	Figure 7C.2 used	Р
7C.3	When the product itself is too small to include the warning with text in Figure 7C.1 or the icon in Figure 7C.2, the product shall:	See above	N/A

a) Have packaging containing the warning label following the requirements in Section 7B, Packaging Markings; or




Page 12 of 16 Report No.: NCT24019712XS1-1

	UL 4200A:2023		
Clause	Requirement + Test	Result - Remark	Verdict
		-	•
	b) Contain a hangtag or sticker label with the full warning label using requirements in Section 7B,		
	Packaging Markings.		
7D	Permanence of Markings		Р
7D.1	General		Р
7D.1.1			Р
<i>1</i> D.1.1	Each required printed or screened marking shall be tested. However, if the data sheet for a label		
	confirms compliance with the test requirements, the		
	test need not be performed.		
7D.2	Testing procedure		Р
7D.2.1	The test is conducted by rubbing the marking by	CL	Р
	hand without appreciable force for 15 s with a piece	-176	
	of cloth soaked with water and at a different place or on a different sample for 15 s with a piece of cloth	10	
	soaked with the petroleum spirit specified in 7D.3.		0
7D.3	Petroleum spirit		P
7D.3.1	Petroleum spirit is a reagent grade hexane with a	310 10	Р
A	minimum of 85 % n-hexane.		1.0
7D.4	Compliance criteria		P
7D.4.1	After each test, the marking shall remain legible. If	compliance	Р
	the marking is on a separable label, the label shall show no curling and shall not be removable by hand.		
INSTRUCT		N B	
			// -
9	General		P
9.1	Instructions and manuals, if provided, shall include all of the applicable markings in Figure 7B.1 or Figure	See user's manual.	Р
	7B.2 and the statements noted below. If instructions		
	and manuals are not provided, the statements shall		
	be present on the principal display panel or		
	secondary display panel of the consumer product		
	packaging, or if there is no consumer product packaging, the accompanying hang tag or sticker		
	label.		
	a) The statement "Remove and immediately recycle		
	or dispose of used batteries according to local		
	regulations and keep away from children. Do NOT		
	dispose of batteries in household trash or incinerate."		
	b) The statement "Even used batteries may cause		
	severe injury or death."		
	c) The statement "Call a local poison control center for treatment information."		
	d) A statement indicating the compatible battery type (e.g., LR44, CR2032).		
	e) A statement indicating the nominal battery voltage.		



	Page 13 of 16	Report No.: NCT240	19712XS1-1
	UL 4200A:2023		
Clause	Requirement + Test	Result - Remark	Verdict
	f) The statement "Non-rechargeable batteries are not to be recharged. g) The statement "Do not force discharge, recharge, disassemble, heat above (manufacturer's specified temperature rating) or incinerate. Doing so may result in injury due to venting, leakage or explosion resulting in chemical burns."		
9.2	Products with replaceable button/coin cell batteries shall additionally include: a) The statement "Ensure the batteries are installed correctly according to polarity (+ and -)." b) The statement "Do not mix old and new batteries, different brands or types of batteries, such as alkaline, carbon-zinc, or rechargeable batteries." c) The statement "Remove and immediately recycle or dispose of batteries from equipment not used for an extended period of time according to local regulations." d) The statement "Always completely secure the battery compartment. If the battery compartment does not close securely, stop using the product, remove the batteries, and keep them away from children."	See user's manual.	P
9.3	Products with non-replaceable button/coin cell batteries shall additionally include a statement indicating the product contains non-replaceable batteries.	N/A :	N/A



Page 14 of 16

Report No.: NCT24019712XS1-1

		UL 4200A:2023		
Clause	Requirement + Test		Result - Remark	Verdict

Critical Components						
Object/ Part No.	Manufacturer/ Trademark	Type/Model	Technical data	Standard	Mark(s) of conformity	
Cell		LR44				
Enclosure			Plastic			





Page 15 of 16 Report No.: NCT24019712XS1-1

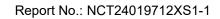
Attachment 1: Photo Documentation



Picture 1 overview



Picture 2 overview





Picture 4 Cell view

--End of report--